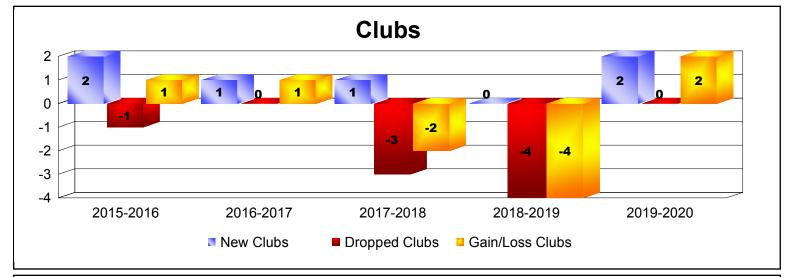
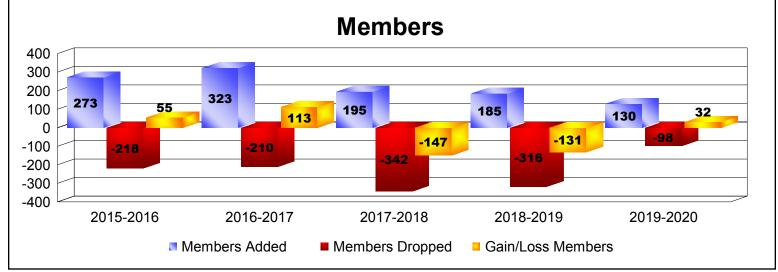
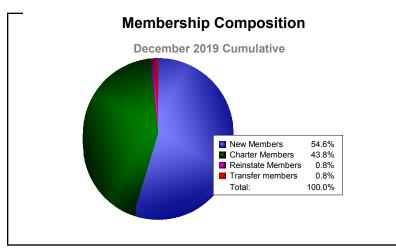
District LD 1

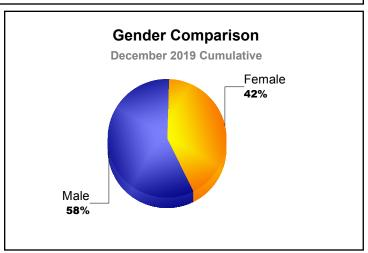
As of December 2019 Cumulative

Year	New Clubs	Dropped Clubs	Gain/ Loss Clubs	New Members	Charter Members	Reinstate Members	Transfer Members	Total Member Added	Total Members Dropped	Gain/ Loss Members
2015-2016	2	-1	1	208	56	7	2	273	-218	55
2016-2017	1	0	1	289	29	3	2	323	-210	113
2017-2018	1	-3	-2	123	36	32	4	195	-342	-147
2018-2019	0	-4	-4	159	5	17	4	185	-316	-131
2019-2020	2	0	2	71	57	1	1	130	-98	32
Average	1	-2	0	170	37	12	3	221	-237	-16









MBR0065 Page 1 of 1 1/6/2020 4:32:09AM